

## Q1 2024 – Conference Call Note

Dr. Christian Hartel (CEO), Dr. Tobias Ohler (CFO) April 25, 2024

## **Disclaimer**

The information contained in this presentation is for background purposes only and is subject to amendment, revision and updating. Certain statements and information contained in this presentation may relate to future expectations and other forward-looking statements that are based on management's current views and assumptions and involve known and unknown risks and uncertainties. In addition to statements which are forward-looking by reason of context, including without limitation, statements referring to risk limitations, operational profitability, financial strength, performance targets, profitable growth opportunities, and risk adequate pricing, other words such as "may, will, should, expects, plans, intends, anticipates, believes, estimates, predicts, or continue", "potential, future, or further", and similar expressions identify forward-looking statements. By their nature, forward-looking statements involve a number of risks, uncertainties and assumptions which could cause actual results or events to differ materially from those expressed or implied by the forward-looking statements. These include, among other factors, changing business or other market conditions and the prospects for growth anticipated by the Company's management. These and other factors could adversely affect the outcome and financial effects of the plans and events described herein. Statements contained in this presentation regarding past trends or activities should not be taken as a representation that such trends or activities will continue in the future. The Company does not undertake any obligation to update or revise any statements contained in this presentation, whether as a result of new information, future events or otherwise. In particular, you should not place undue reliance on forward-looking statements, which speak only as of the date of this presentation.



**Front page**: WACKER presents a range of selected silicone products for cosmetics and hair-care applications at this year's in-cosmetics Global. WACKER will be showcasing a formulation for water- and energy-saving leave-in hair lotions that no longer need to be rinsed out after shampooing. BELSIL® eco EG 3001 won the prestigious Fountain Award at the PCHi trade fair in China.



# WACKER Q1 2024 Highlights

Financials		Operations	Sustainability 💋
<b>€1.49bn</b> Sales (-15% yoy) Driven by lower prices		Higher Chemicals Demand Customer restocking drives volume improvements	Silicone Gel Wins Sustainability Award
<b>€172m</b> <b>EBITDA</b> (Q1/23: €281m)	<b>11.6%</b> <b>EBITDA Margin</b> (Q1/23: 16.1%)	Lower Energy Costs Support higher qoq EBITDA in POLYSILICON	BELSIL® eco EG 3001 wins the prestigious Fountain Award at the PCHi <sup>1</sup> trade fair in China The new silicone
<b>€48m</b> Net Income (Q1/23 €147m)	<b>€308m</b> Net Debt (31.12.23: €84m)	Efficiency Measures Ongoing focus on costs and driving specific operating costs lower	elastomer gel consists of >80% renewable raw materials



## Annual WOS<sub>1</sub> Conference 4 Projects Awarded for Improving Efficiency & Lowering Spec. Operating Costs

#### **SILICONES**



#### Burghausen

- New steam production Verbund (integrated production)
- Reduction of 26,000t CO<sub>2</sub> per annum

#### POLYMERS



#### Nanjing

- Optimization of steam production by leveraging waste gas incineration
- Reduction of 13,500t CO<sub>2</sub> per annum

## BIOSOLUTIONS



#### Amsterdam

- Higher utilization rates
- Improved maintenance

#### POLYSILICON



#### Burghausen

- Improved processes
- Higher output in Semi cleaning

1) WOS = WACKER Operating System



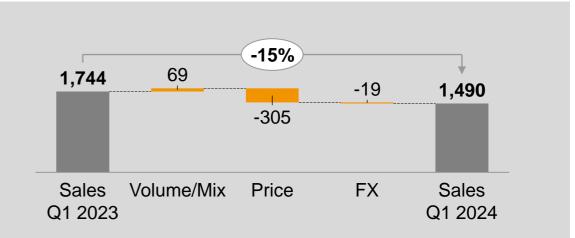
## Profit & Loss Statement EBITDA of €172m in Q1 2024 – YoY lower but Sequentially Higher

## Profit & Loss (€m)

	Q1 2024	Q1 2023
Sales	1,490	1,744
Gross profit from sales	211	329
Gross margin	14.2%	18.9%
EBITDA	172	281
EBITDA margin	11.6%	16.1%
EBIT	63	178
EBIT margin	4.2%	10.2%
Net income	48	147
EPS	0.89	2.90

#### **Q1 Comments**

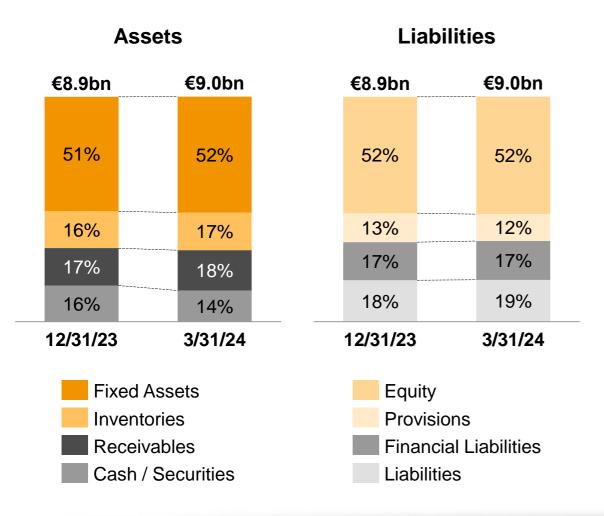
- Sales -15% yoy
  Volume/Mix +4%, Price -17%, FX -1%
- EBITDA -39% yoy
  Performance defined by lower prices yoy.
  EBITDA higher qoq due to seasonality, customer restocking and year-end effects holding Q4/23 back.





# Balance Sheet Composition Resilient Financials with €4.7bn in Equity and €1.3bn in Liquidity

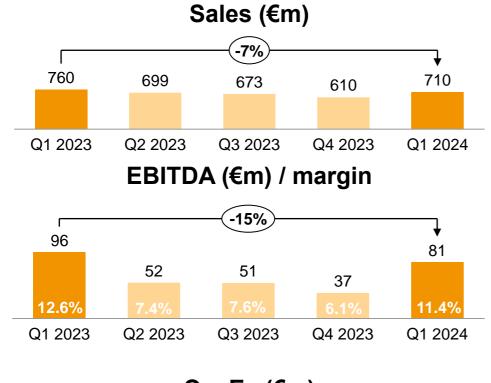
## **Balance sheet (%)**



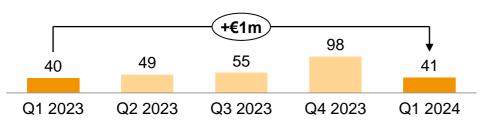
## **Characteristics 3/31/24**

- Cash & Securities: High level of liquidity at about €1.3bn
- Working Capital:
  +€200m higher due to seasonal higher sales and preparations for turnaround in Q2
- Pension Provisions: Slightly lower at €800m on higher discount rates
- Shareholder Equity:
  +€134m higher at €4.7bn

# SILICONES Q1/24 EBITDA at €81m on Customer Restocking, Outlook Raised







#### **Comments Q1**

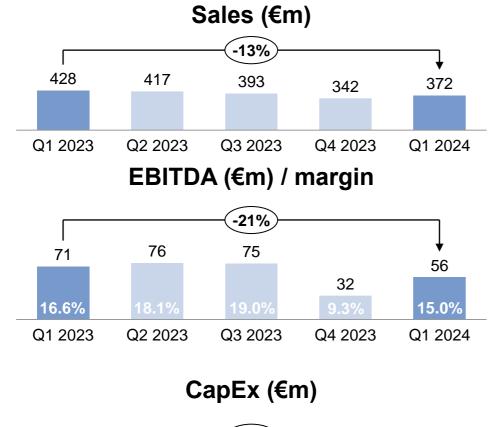
- Improved specialties demand yoy and qoq, mainly on customer restocking
- Prices for standards at low levels
- EBITDA supported by better plant loading, lower raw material costs and at-equity contribution
- Preparations underway for turnaround in Q2


#### FY 2024 Outlook Updated

- Sales on PY level, with a high-single-digit % EBITDA margin
- Sales in all regions at PY level
- Higher volumes in Specialties
- Good start, but uneven order patterns remain



# POLYMERS Q1/24 EBITDA at €56m, Volumes Up QoQ with Seasonality in Construction





#### **Comments Q1**

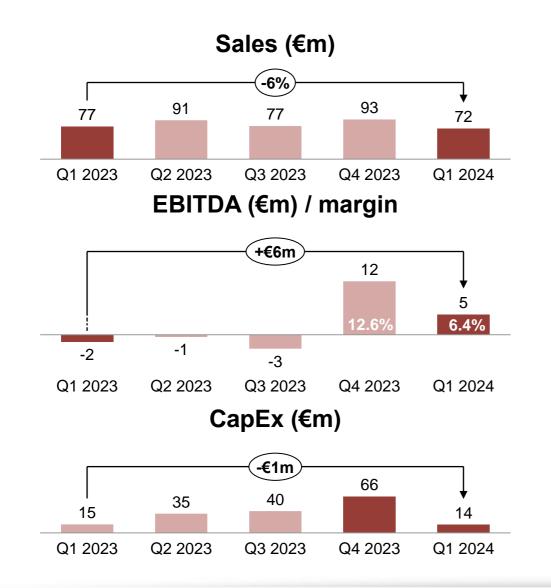
- Prices lower yoy, but overall stable qoq
- Volumes seasonally up qoq & higher yoy
- EBITDA higher qoq with improved asset utilization rates
- Soft demand from Europe and China, but stronger in Asia (ex China) and Americas

#### FY 2024 Outlook Unchanged

- Sales lower (high-single-digit %) than PY with an EBITDA margin of around 15%
- Lower ASP at slightly higher volumes in Dispersions and stable volumes in DPP, regional dynamics unchanged to PY
- Construction markets expected to remain soft in 2024



# BIOSOLUTIONS Q1/24 EBITDA at €5m, New mRNA Facility Scheduled for Start Up Mid-Year



#### **Comments Q1**

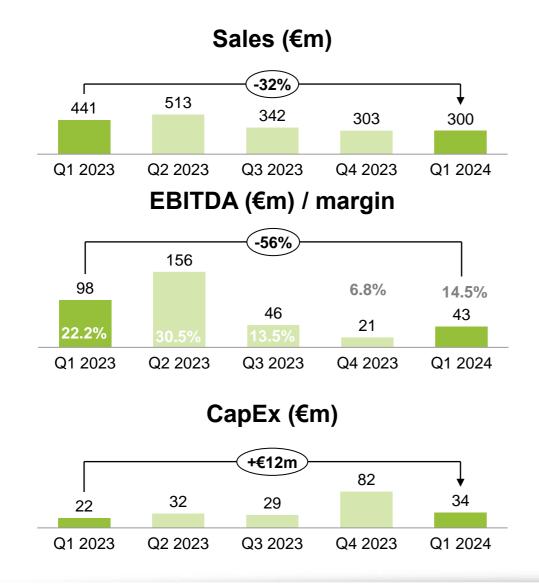
- BioIngredients with strong sales growth yoy, Life Sciences Chemicals lower
- EBITDA supported by better product and contract mix
- Demand for established products improved

#### FY 2024 Outlook Unchanged

- Sales approx. 10% higher than PY with a significantly higher EBITDA
- Sales growth driven by BioPharma and BioIngredients
- Growth in sales and earnings in H2/24



# POLYSILICON Q1/24 EBITDA Higher QoQ at €43m, Lower Energy Costs Support the Result



#### **Comments Q1**

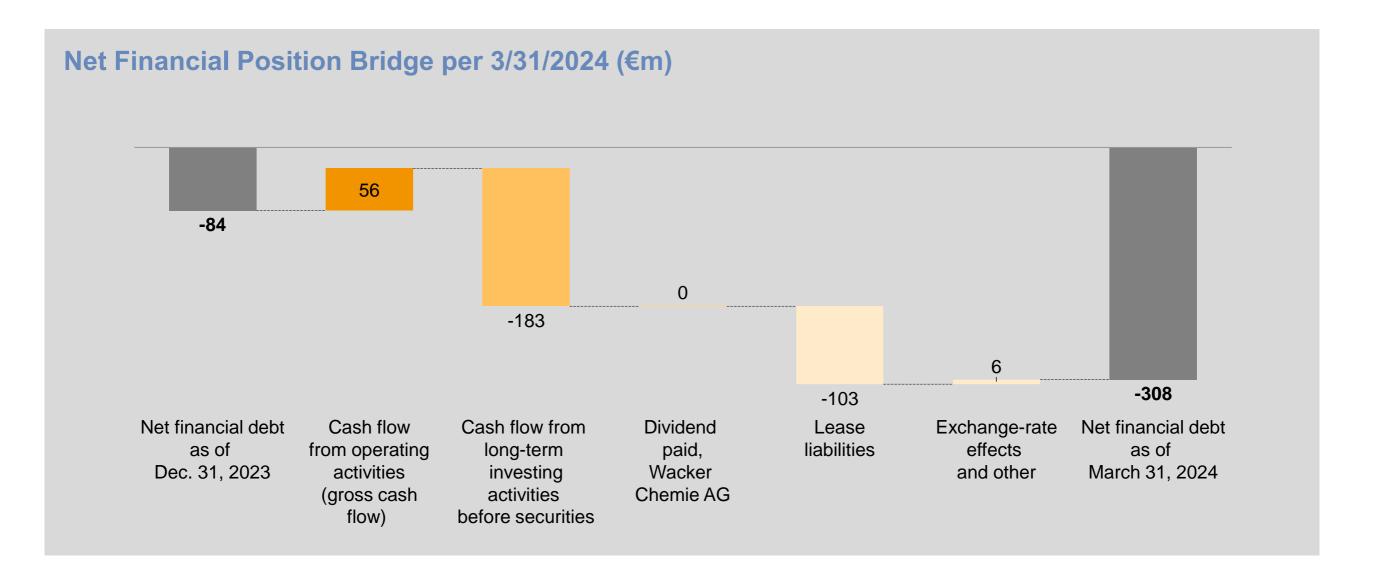
- Sales and EBITDA down yoy on significantly lower Solar ASPs
- EBITDA supported by lower energy costs qoq, sequentially also higher as year-end effects impacted Q4
- Resilient Semi prices, ongoing Solar market price differentiation

## FY 2024 Outlook Unchanged

- Sales in the range of €1.3 1.6bn, with an EBITDA in the range of €200 – 400m
- Higher production volumes, continued growth in Semi
- Mix improvement and continued cost reductions



## Net Financial Position Strong Financials with a Low Net Debt of €308m





# Appendix Q1 2024 Results

In €m	Q1 2024	Q1 2023	% YoY
Sales	1,490	1,744	-15%
EBITDA reported	172	281	-39%
EBITDA-Margin	11.6%	16.1%	-
EBIT	63	178	-65%
EBIT-Margin	4.2%	10.2%	-
Net income for the period	48	147	-67%
EPS	0.89	2.90	-69%
CapEx	117	104	13%
Net Cashflow	-126	49	-
Net Debt	308	- 446	-



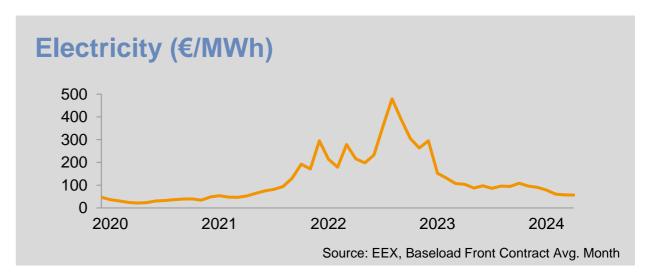
# Appendix Q1 2024 Results – Breakdown by Business

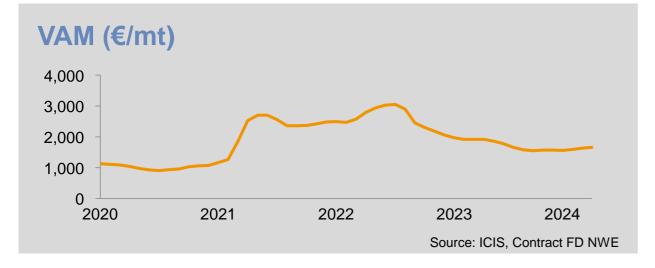
			Sales				E	BITDA			EBITD	A Margin	ı (%)
In €m / %	Q1/24	Q1/23	% YoY	Q4/23	% QoQ	Q1/24	Q1/23	% YoY	Q4/23	% QoQ	Q1/24	Q1/23	Q4/23
Chemicals	1,083	1,188	-9%	952	14%	137	167	-18%	69	98%	12.6	14.0	7.3
SILICONES	710	760	-7%	610	17%	81	96	-15%	37	>100%	11.4	12.6	6.1
POLYMERS	372	428	-13%	342	9%	56	71	-21%	32	75%	15.0	16.6	9.3
BIOSOLUTIONS	72	77	-6%	93	-22%	5	-2	-	12	-61%	6.4	-2.1	12.6
POLYSILICON	300	441	-32%	303	-1%	43	98	-56%	21	>100%	14.5	22.2	6.8
Others	39	45	-12%	39	0%	-13	19	-	34	-	-31.9	42.3	86.8
Consolidation	-4	-7	-43%	-4	0%	0	-1	-	0	0%	7.9	9.0	7.9
WACKER Group	1,490	1,744	-15%	1,383	8%	172	281	-39%	135	27%	11.6	16.1	9.8

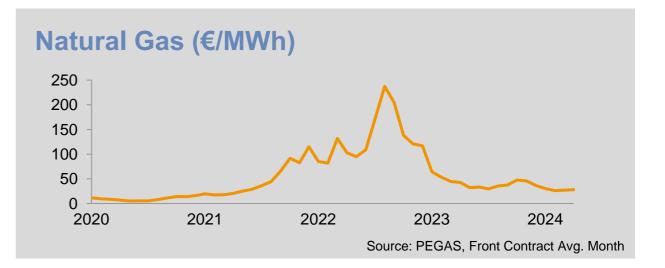


## Appendix Key Raw Materials, Power and Gas











# Appendix Guidance FY 2024

In €m	FY 2023	Outlook 2024
Sales	6,402	€6,000 – 6,500m
EBITDA	824	€600 – 800m
EBITDA margin (%)	12.9	Substantially lower than last year
Net cash flow	166	Negative, substantially lower than last year
CapEx	710	Slightly lower than last year
Net Debt	84	Higher than last year
Net Income	327	Substantially lower than last year
Depreciation	419	Around €450m
ROCE (%)	6.9	Substantially lower than last year
Tax Rate (%)	15.4	Around 20%



## **WACKER: Issuer, Contact and Additional Information**

#### **Issuer and Contact**

#### **INVESTOR RELATIONS CONTACTS**

Joerg Hoffmann, CFA Tel. +49 89 6279 1633 | joerg.hoffmann@wacker.com

Scott McCollister Tel. +49 89 6279 1560 | scott.mccollister@wacker.com

Wacker Chemie AG Hanns-Seidel-Platz 4, D-81737 Munich investor.relations@wacker.com

#### **Additional Information**

#### MDAX

ISIN	
WKN	
Deutsche Börse	

DE000WCH8881 WCH888 WCH

## **Financial Calendar**

05/08/24	Annual General Meeting, Munich
07/26/24	Q2 2024 Results
09/18+19/24	CMD Burghausen
10/29/24	Q3 2024 Results

#### **Publications**

